
WORKING UNDER THE UPDATED AGREEMENT: CANADA'S GREAT LAKES NUTRIENT INITIATIVE

National Conference on Ecosystem Restoration Brad Bass, PhD Great Lakes Issues & Management Report Section July 31, 2013






Contents

- 1. Overview Great Lakes Water Quality Agreement
- 2. Overview of Great Lakes Nutrient Initiative
- 3. Phosphorus 101
- 4. How nutrient dynamics have changed in Lake Erie
- 5. Contributions of different policies, programs and technology to managing phosphorus
- 6. Impacts of climate change
- 7. Ecological Goods & Services Cost-Benefit Analysis
- 8. Next Steps



The Great Lakes Water Quality Agreement – centerpiece of action





You're glumping the pond where the Humming-Fish hummed! No more can they hum, for their gills are all gummed. So I'm sending them off. Oh, their future is dreary. They'll walk on their fins and get woefully weary in search of some water that isn't so smeary.

I hear things are just as bad up in Lake Erie.

- The Lorex, by Dr. Seuss





GLWQA Annex 4 Nutrients Commitments

- Lake Ecosystem Objectives
- Establish phosphorus objectives, loading targets and allocations for each lake
- Implement programs and other measures to manage excess phosphorus
- Identify priority watersheds for nutrient control and develop management plans for these watersheds
- Develop phosphorus reduction strategies and domestic action plans





onment Environnement da Canada

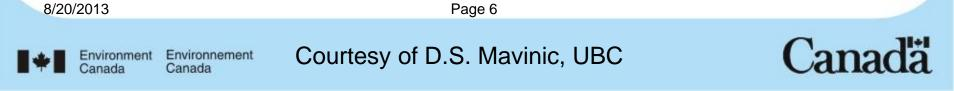
Great Lakes Nutrient Initiative

- 1. Establish current nutrient loadings from selected Canadian tributaries.
- 2. Enhance knowledge of the **factors that impact tributary and nearshore water quality**, ecosystem health, and algae growth.
- 3. Establish **binational lake ecosystem objectives**, phosphorus objectives, and phosphorous load reduction targets.
- 4. Develop policy options and strategies to meet phosphorous reduction targets.
- 5. Develop a binational nearshore assessment and management framework.
- 6. Framework for other lakes



Phosphorus Essentials

- Essential for life, crucial for global food supply
- We contain approx. 1.5 kg of P
- No known substitute
- Cannot be manufactured, cannot be destroyed
- We excrete 3-4 grams daily in urine
- Cows, hogs excrete 15 20 times that amount
- 95% of high quality, economically recoverable P in 5 countries, a group that does not include Canada



Excessive Phosphorus

Efforts in the 1970s to reduce phosphorus loadings were largely successful. However, an increase in dissolved phosphorus has led to a re-emergence of excessive algae and cyanobacteria blooms in the Great Lakes.

- The increasing proportion of the total phosphorus is dissolved and thus biologically available to fuel nearshore algal blooms.
- Cladophora fouling of shoreline has been reported for Lakes Huron, Michigan, Erie and Huron.
- Cyanobacteria blooms occurring in Lakes Michigan, Huron, Erie, and Ontario.
- *Plectoma Lyngbya* blooms identified in the western basin of Lake Erie.





Todd Howell

What Does This Look Like in Pictures?




October 2007 – Microcystis bloom





2007 Lyngbya bloom near Toledo Picture courtesy of the ToledorBladea

Lake Erie Dissolved Oxygen



- Algae exhausts nutrients and dies.
- Bacteria thrive on organic
 decay of algae and lower
 dissolved oxygen.
- Rapidly growing bacterial populations need exponentially increasing amounts of oxygen.
- Hypoxia / Anoxia: Fish and invertebrates die when oxygen gets too low.

Credit: U.S. Environmental Protection Agency

Maximum area of anoxia measured in 2010



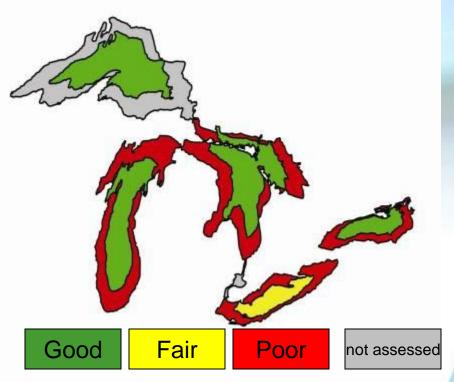


Excessive Phosphorus

Total Phosphorus in the Nearshore

Lake Huron and Lake Ontario: some nearshore areas and embayments experiencing elevated levels

Lake Erie: extensive lawns of *Cladophora* are common place over the Eastern nearshore lakebed



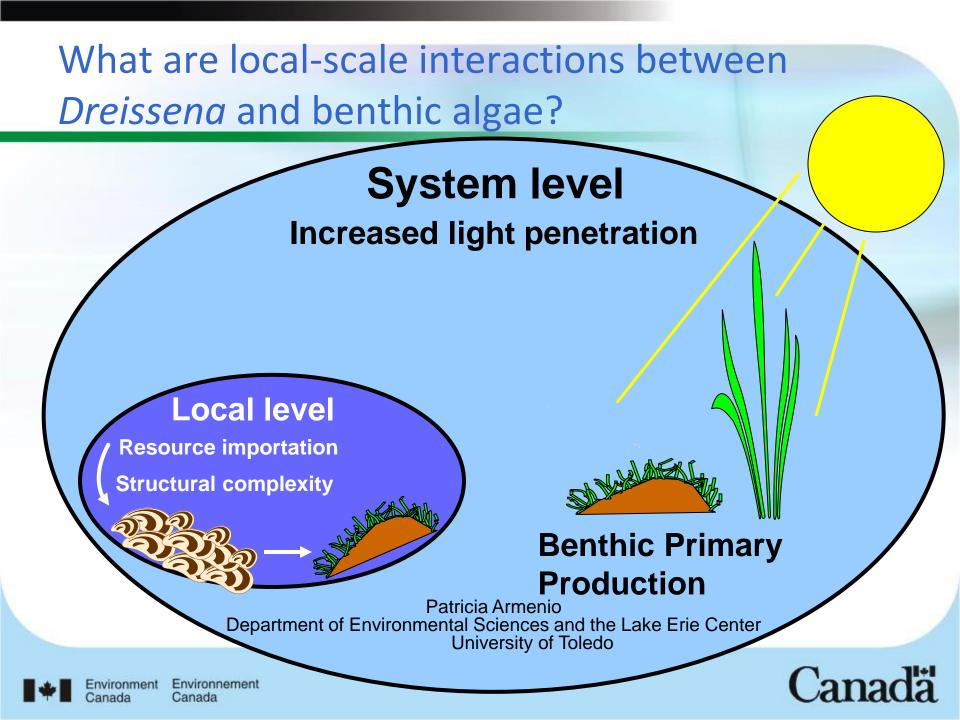
Status of phosphorus can be quite different between the nearshore and offshore waters of each lake



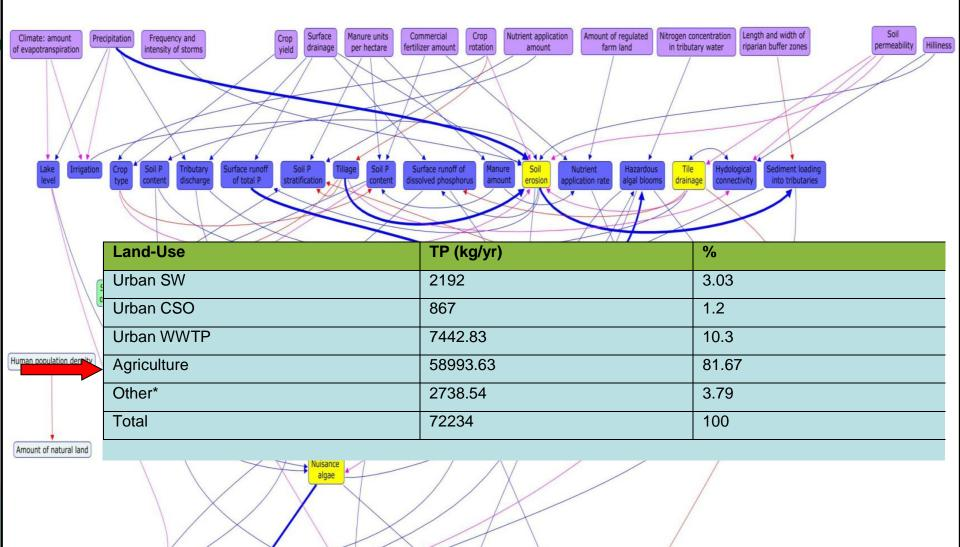
Environment Environnement Canada Canada

Cladophora

 Nuisance accumulations on shoreline affect recreation and property values Cladophora in water affects utilities operations and water quality management May be a factor in avian botulism • May be a factor in water E.coli



Agricultural Phosphorus Flows



Occurrence of

Review of Agricultural Phosphorus BMPs

/ BMP Component Functions

Environnement

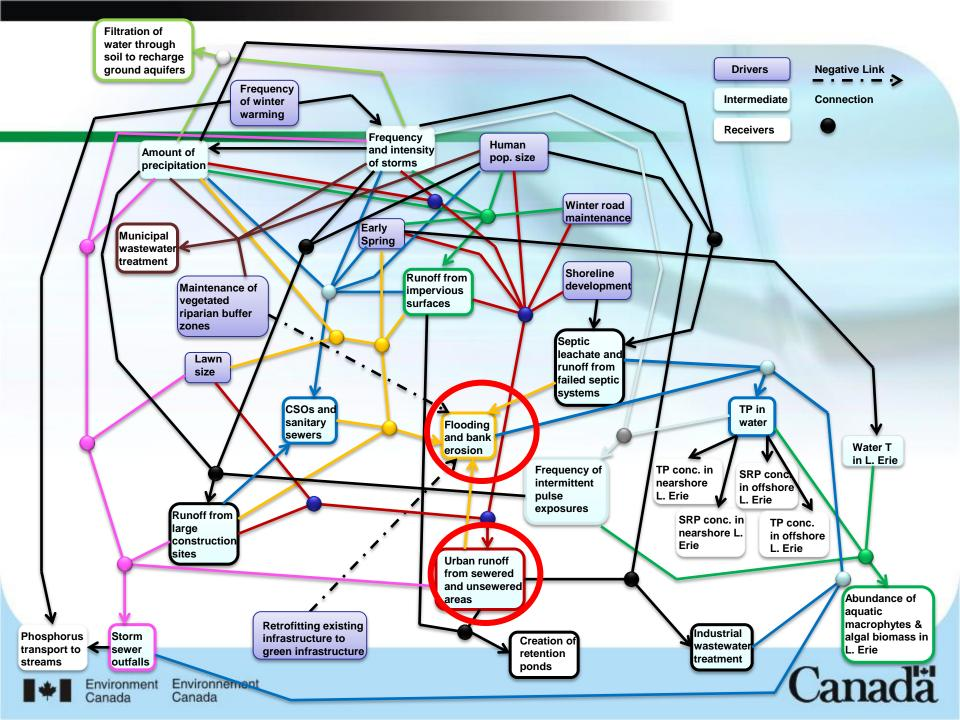
Canada

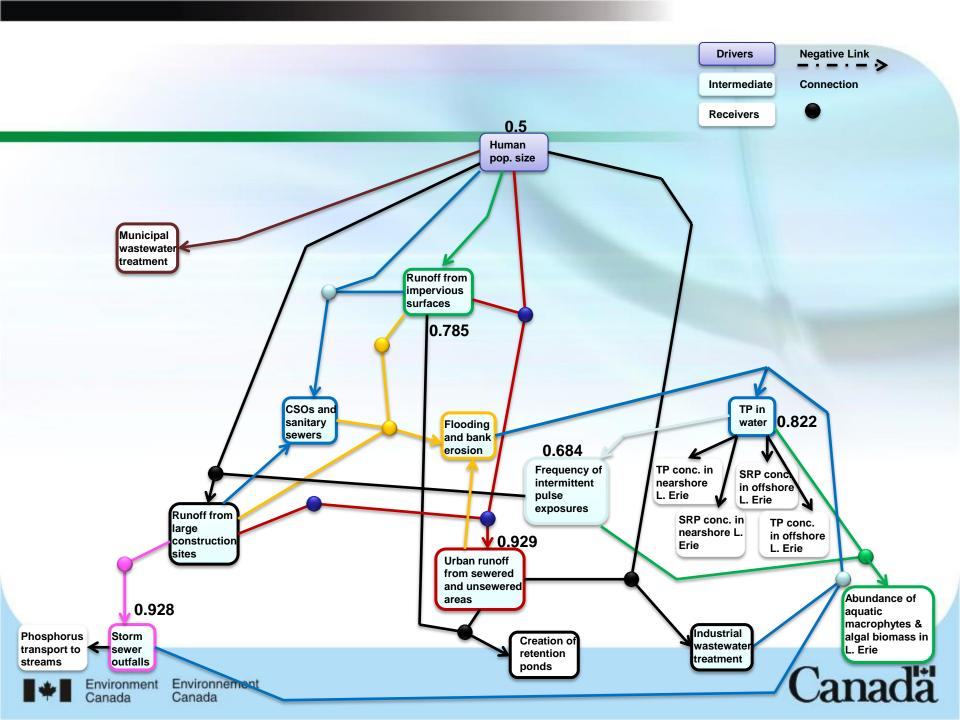
vironment

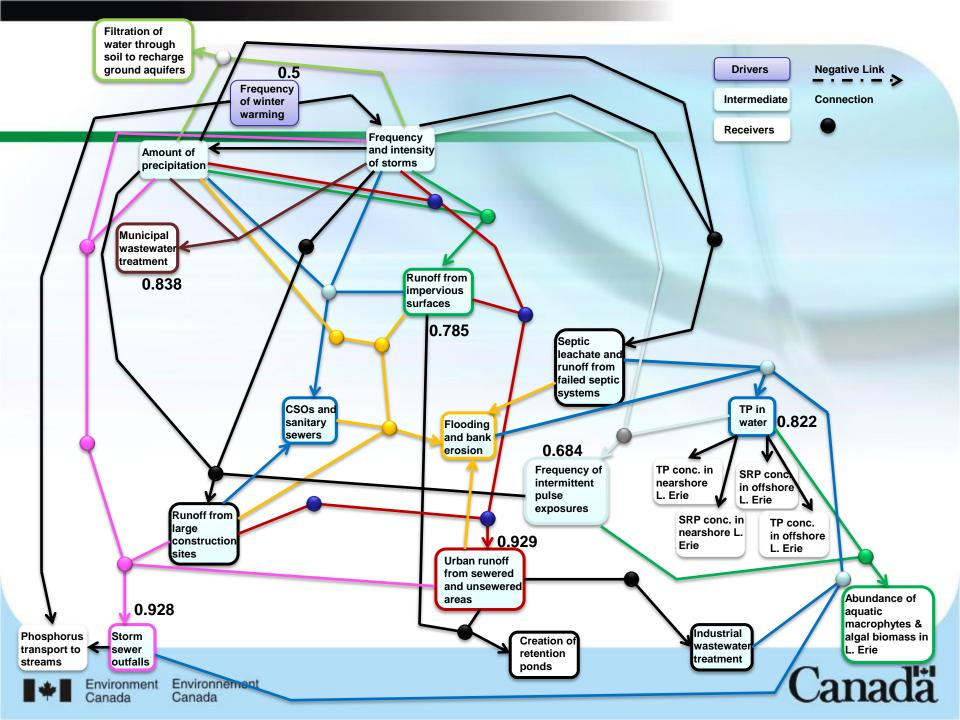
ВМР	Farm Set- ting	Primary Functional Component ¹	Primary Form of Phosphorus (P) Affected ¹	Effect of Tile on BMP Effectiveness
Livestock fencing	Stream	Source	Dissolved & particulate	n/a
Tile water treatment	Stream bank	Source	Dissolved & particulate	Complementary
Streambank Stabilization	Stream bank	Transport	Particulate	Variable
Tile outlet control structures	Stream bank	Transport	Dissolved & particulate	Complementary
Tile outlet stabilization	Stream bank	Transport	Particulate	Complementary

- Majority (89%) reported as functional for controlling P (e.g. sufficiently developed)
- Approximately 62% of the BMPs were ranked M-H effective.
- Under CC scenarios some BMPs may require modifications with shift in growing seasons/increased storm events).
- A majority of BMPs (83%) are not currently in use by Ontario farm industry (due to large choice and lack of decision/advice).
- BMPs that provide an economic benefit are more readily adopted.









Wastewater Treatment			
Common Practices in Lakes Erie, Simcoe	Achievable Conc. (mg/L)		
 Bio. treatment + chem. precipitation 	0.5		
 Tertiary treatment + fixed film 	0.33		
 Activated sludge + cloth disk filter 	0.25		
 Lagoons + intermittent sand filter 	0.3-0.04		
 Tertiary sand filtration + chem. prec. 	0.1		
 Sequencing batch reactor 	0.1		
•Solids contact clarifier + chem. prec.	0.03		

Urban Policy, Program and Legislation (PPL) Summary

PPL Category	Overview	PPL Category	Overview
Urban Sanitary	Aging STPs and CSO issues. Current limits may be too high	Watershed NPS	Many organizations with water quality PPLs, but only monitoring is of trends in L. Erie
Stormwater	Lack of monitoring to assess effectiveness		
Residential Unsewered	Addressed in Building Codes and Bylaws	CSO	Addressed at through LID & other BMPs. Province starting to monitor
Urban NPS	Very few PPLs address P loads; distance decay effect from Lake	Urban Fertilizers and Detritus	No fertilizer bans
		LID	Insufficient monitoring





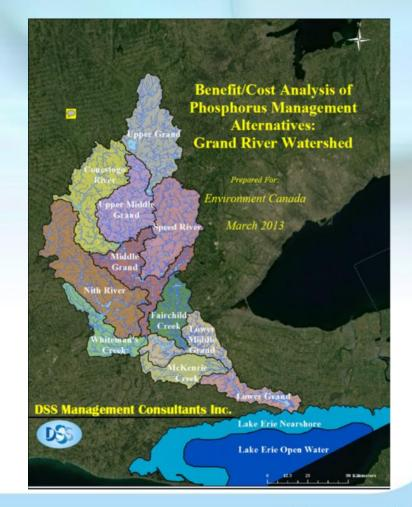
Grand River Cost-Benefit Analysis

• Ecological Services:

- 1. Agricultural production
- 2. Provision of raw water for drinking water supplies
- 3. Water-based recreation (boating and swimming)
- 4. Fisheries productivity/angling.

• P Management Techniques:

- 1. WWTP upgrades
- 2. Timing and amount of fertilizer/manure application
- 3. Shifting land from intensively managed crops to forage crops
- 4. Installation/operation/maintenance of measures to control runoff



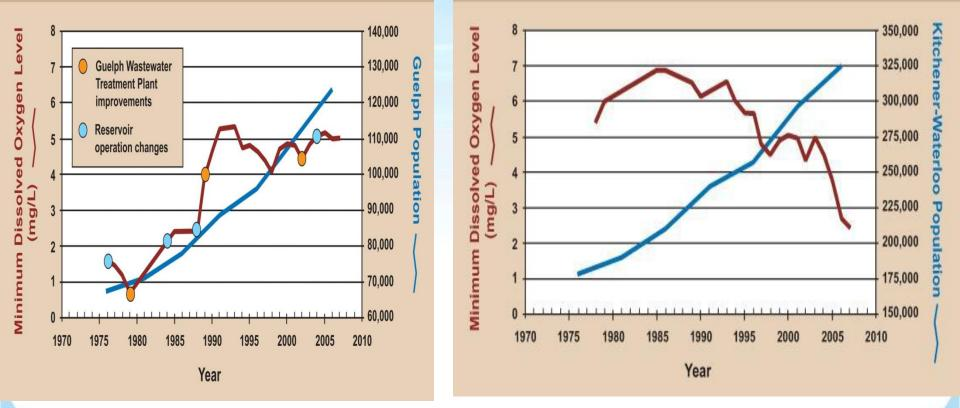
Canadä



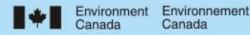
Future Concerns – Urban Growth

Summer Oxygen Level Downstream of Guelph & Guelph Population

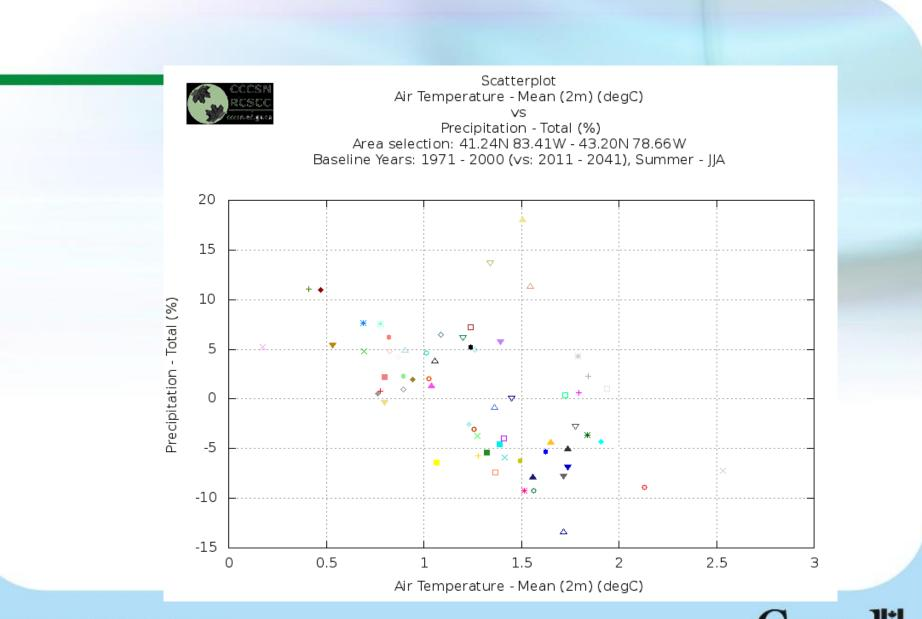
Summer Oxygen Level at Blair & Kitchener-Waterloo Population



Courtesy of GRCA, Water Mgt Plan, Partners Workshop 2013








Environment Environnement Canada Canada

Canadä

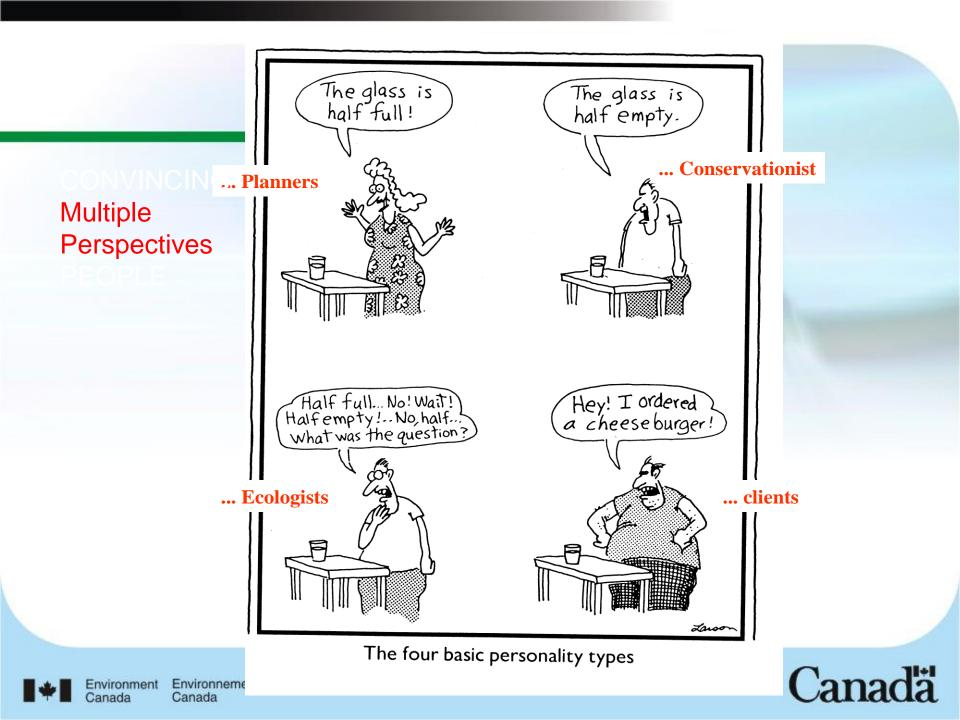
Future Concerns – Climate Change

- Decreasing Snow:Rain ratio in Winter
- Rain on frozen or notfrozen, bare soils
- Drier Summer with more severe storms
- Stable late Summer / Fall lake temperatures delay overturning
- Impacts on BMPs

vironment Environnement



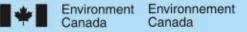




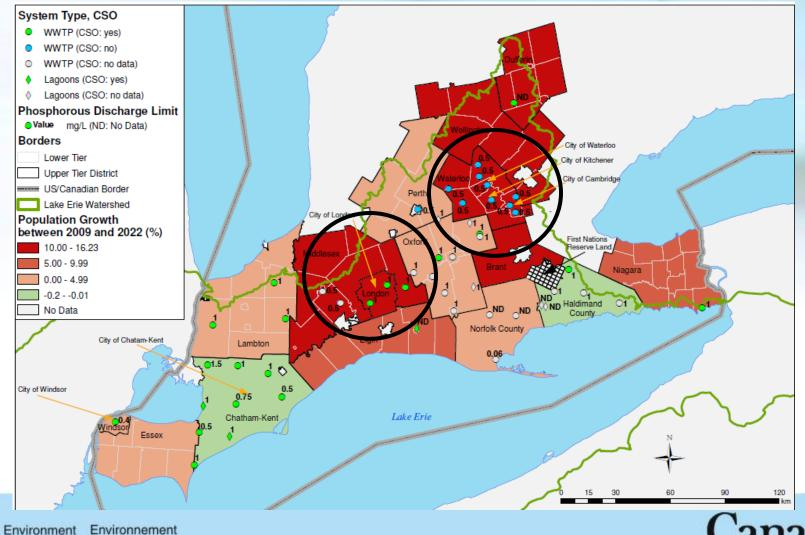
Conclusions

- Population Dynamics of Nearshore Algae
 - Cannot completely resolve this issue
- Policies, Programs, Legislation and BMPs
 - There are policy gaps, but there are also policies that work against efforts to reduce phosphorus
 - BMP choices: barriers to adoption
- Future Considerations
 - becoming proactive instead of reactive





Population & Municipal Discharges - Canada



Environment Environr Canada Canada

Canadä





Environment Environnement Canada